
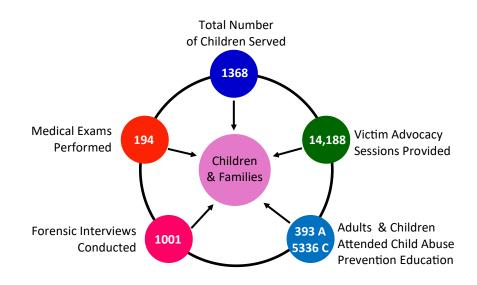
# Children's Advocacy

## FY 2018 By the Numbers



THANK YOU to all our donors, supporters & partners for your generosity, kindness and commitment to children.
You make our work possible.



#### THE STATISTICS:

#### GENDER OF CHILDREN

Female 66% Male 34%

#### AGE OF CHILDREN

13—17 years 28%

0-12 years 71%

Sexual Abuse 66%

18 years and

#### **ETHNICITY OF CHILDREN**

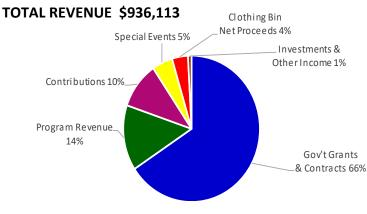
Hispanic/Latino 40%
Caucasian 37%
American Indian/Alaska Native 8%
Multi-Racial 7%
African American 4%
Unknown 3%

PRIMARY ALLEGATION

Asian/Pacific Islander 1%

Physical Abuse 18%
Witness to Violence 8%
Other 3%
Neglect 2%
Pornography 1%
Internet Abuse/Bullying <1%

### THE NUMBERS:



#### **TOTAL EXPENSES \$966,406**

