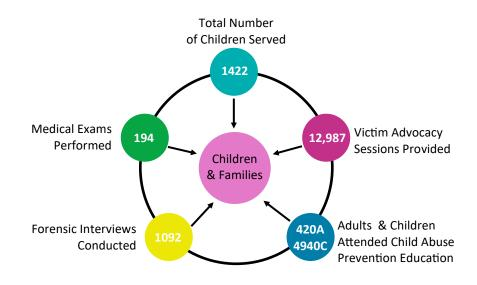


THANK YOU to all our donors, supporters & partners for your generosity, kindness and commitment to children.
You make our work possible.



THE STATISTICS:

GENDER OF CHILDREN

Male 34%

AGE OF CHILDREN

0-12 years 69% 13—17 years 30%

ETHNICITY OF CHILDREN

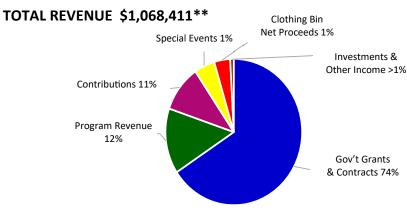
Hispanic/Latino
Caucasian 39%
American Indian/Alaska Native 8%
Multi-Racial 4%
African American 4%
Unknown 2%
Asian/Pacific Islander 1%

Sexual Abuse 69%

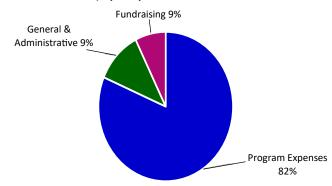
PRIMARY ALLEGATION

Physical Abuse 22%
Witness to Violence 9%
Other 5%
Neglect 4%
Pornography 1%
Internet Abuse/Bullying <1%

THE NUMBERS:



TOTAL EXPENSES \$1,031,393



^{**}The increase in revenue over expenses realized in FY 2019 was due in large part to a loss of more than \$30,000 in FY 2018, which occurred because of a delay in receiving payment for outstanding invoices.

